

EE1900

The EE1900 humidity module is optimised for the measurement of relative humidity (RH) or dew point temperature (Td) in climate chambers. The outstanding temperature compensation across the working range from -70 $^{\circ}$ C to 180 $^{\circ}$ C (-94 $^{\circ}$ F to 356 $^{\circ}$ F) and the choice of PPS probes make the module suitable for a wide range of applications.

Outstanding Accuracy and Long Term Stability

The excellent measuring accuracy of the EE1900 rests on the innovative E+E humidity and temperature sensing element HMC01.

The proprietary E+E coating protects the sensor from dust, dirt and corrosive agents. Therefore, the EE1900 module features excellent long term stability even in harsh environment.

High Resistance to Chemicals, Dust and Corrosion

In applications with chemical contamination, the EE1900 stands out by the **A**utomatic Sensor **ReC**overy (ARC) function. The controlled, strong heating outgases the chemicals from the sensing element to ensure reliable and stable measurements.


User Configurable and Adjustable

The analogue output of the EE1900 can be set to current or voltage with a slide switch. The service interface and the free EE-PCS configuration software allow for output scaling and adjustment of the humidity measurement.

Easy Installation

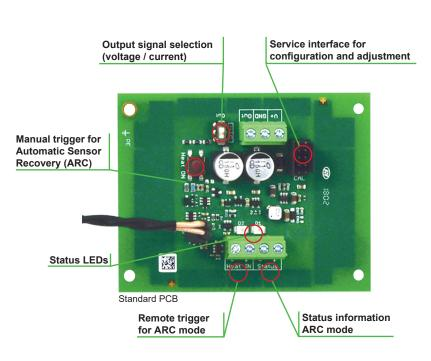
The high-quality, flexible probe cable up to 3 m facilitates the convenient mounting of the EE1900. The electronics board is available in two sizes, for easy integration into existing climate chambers and other machines.

Features



Humidity Measurement Module for OEM Applications





Protective sensor coating

The E+E proprietary sensor coating is a hygroscopic layer applied to the sensing elements, their leads and soldering points. The coating substantially extends sensor life-time and ensures optimal measurement performance in corrosive environments (salts, off-shore applications). Additionally, it improves the long term stability of E+E sensors in dusty, dirty or oily applications by preventing stray impedance caused by deposits on the active sensor surface or on the electrical connections.

Technical Data

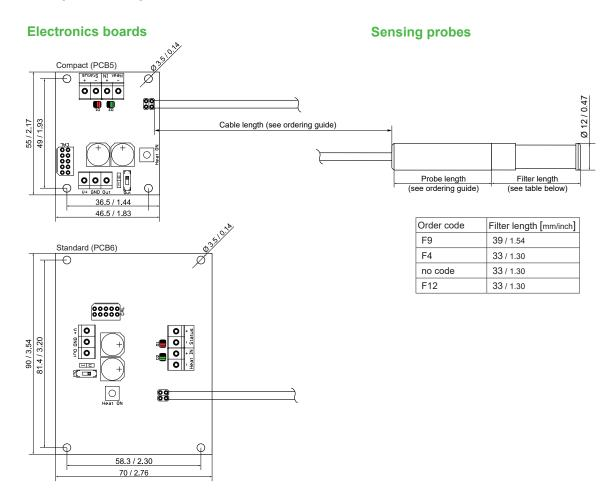
Sensing element	HMC01	
Measurands		
Relative humidity (RH)		
Working range	0100 % RH	
Accuracy ¹⁾ (incl. hysteresis, non-linearity and repeatability)		
-2040 °C (-4104 °F)	± 2 % RH (≤90 % RH) / ± 2.5 % RH (>90 % RH)	
-40180 °C (-40356 °F)	± 2.5 % RH (≤90 % RH) / ± 3.5 % RH (>90 % RH)	
Dew point (Td)		
Working range	-2080 °C Td (-4176 °F Td)	
Accuracy	\pm 2 °C (\pm 3.6 °F) for T _{ambient} - Td < 20 °C (36 °F)	
General		
Response time RH $t_{10/90}$ at 20°C (68 °F), typ.	15 s with stainless steel grid filter ²⁾	
Supply voltage	15 - 35 V DC and 17 - 29 V AC	
Current consumption		
for DC supply	< 32 mA	
for AC supply	< 60 mA _{rms}	
Output signal	$0 - 1 / 5 / 10 V$ $-1 mA < I_L < 1 mA$	
	0 / 4 - 20 mA (3 wire) R _L < 500Ω	
ARC status signal	Optocoupler, open/closed	
Working range electronics	-4060 °C (-40140 °F) / 090 % RH non-condensing	
Working range probe	-70180 °C (-94356 °F) / 0100 % RH	
Storage conditions	-4060°C (-40140 °F) / 090 % RH non-condensing	
Electrical connection	Screw terminals max. 1.5 mm ² (AWG 16)	
Electromagnetic compatibility	Component for OEM equipment tested according to EN 61000-4-3 and EN 61000-4-6	

The accuracy statement includes the uncertainty of the factory calibration with an enhancement factor k=2 (2-times standard deviation). The accuracy was calculated in accordance with EA-4/02 and with regard to GUM (Guide to the Expression of Uncertainty in Measurement).
Other filters see data sheet "Accessories".

EE1900 v1.3 / Modification rights reserved



Dimensions (mm/inch)



Ordering Guide

		EE1900
PCB size	Standard, 90 x 70 mm (3.54 x 2.76")	PCB6
	Compact, 55 x 46.5 mm (2.17 x 1.83")	PCB5
Probe material	PPS	no code
Probe length	45 mm (1.77")	no code
	200 mm (7.84")	L200
Cable length	0.5 m (1.64 ft)	no code
	1.5 m (4.92 ft)	K1.5
	3 m (9.84 ft)	K3
E+E sensor coating	With coating ¹⁾	C1
Filter	Stainless steel grid, stainless steel body	F9
	Stainless steel sintered	F4
	PTFE	no code
	Catalytic for H ₂ O ₂ sterilisation	F12
Output	Relative humidity (% RH)	no code
	Dew point temperature (°C)	MA52
	Dew point temperature (°F)	MA53
Output signal	0 - 1 V	GA1
	0 - 5 V	GA2
	0 - 10 V	no code
	0 - 20 mA	GA5
	4 - 20 mA	GA6
Output scale low	0	no code
	Value	SALValue
Output scale high	100	no Code
	Value	SAH <i>Valu</i> e

¹⁾ Mandatory, free of charge.

86 v1.3 / Modification rights reserved **EE1900**

Order Example

EE1900-PCB5C1

PCB size: 55 x 46.5 mm (2.17 x 1.83")

PPS Probe material: Probe length: 45 mm 0.5 m Cable length: E+E Sensor coating With coating Filter: **PTFE**

Relative humidity (% RH) Output:

Output signal: 0 - 10 V Scaling 1 low: 0 Scaling 1 high: 100

Scope of supply_

• EE1900 according to ordering guide

• Inspection certificate according to DIN EN 10204-3.1

Accessories (see datasheet "Accessories")

HA010201 - Mounting flange 12 mm - Configuration cable with USB adapter HA011017 - Stainless steel wall mounting clip Ø12 mm HA010225 - Protection cap for Ø12 mm (0.47") probe HA010783

EE1900 v1.3 / Modification rights reserved