

EE21

High-Precision Humidity / Temperature Transmitter for HVAC Applications

Transmitters of the EE21 series have been developed for highprecision measurement of relative humidity temperature.

EE21 transmitters are available for wall and duct mounting with or without the very useful snap inmounting kit, which allows a quick and easy exchange of the transmitter. Outputs can be selected between voltage and cur-

An optional radiation shield providing a forced ventilation is recommended for use in outdoor applications.

Special protection coating for the sensing element (code - HC) permits the permanent use in very polluted environments.



Humidity Two-point Adjustment

With an easy routine via the push-buttons "UP" and "DOWN" on the circuit board the user can perform a fast and accurate two-point adjustment of relative humidity.



Typical Applications

green houses storage rooms swimming halls meteorology

measuring range 0...100% RH accuracy ±2% RH traceable calibration working range -40...60°C (-40...140°F) wettable excellent long term stability

Technical Data

Measuring values

D - 1 - 4				4
Relat	IVP I	HIII	ทเกเ	w

Relative Humidity				
Sensor	HC1000 or HC1000C (with coating)			
Analogue output appropriate 0100% RH	0-1V 0-5V / 0-10V 4-20mA (two wires)	-0.5mA < I < 0.5m -1mA < I < 1mA		
Working range ¹⁾	0100%`RH	L		
Accuracy at 20°C (68°F)	± 2% RH (090%) Traceable to internation		ated by NIST, PTB, BEV	
Hysteresis 10% - 80% - 10%	< 2% RH			
Temperature dependence of electronics Temperature dependence of probe Temperature	typ. 0.03% RH/°C typ. 0.03% RH/°C	(0.02% RH/°F) (0.02% RH/°F)		
Sensor	Pt1000 (tolerance class	s A, DIN EN 60751)		
Analogue output -4060°C (-40140°F)	0-1V 0-5V / 0-10V 4-20mA (two wires)	-0.5mA < I < 0.5m -1mA < I < 1mA R < 500 Ohm		
Accuracy	A°C 07 type A + type 04 type A + type 04 type 04 type 05 type 04 type 05 type	-	type B + type N	

Temperature dependence of electronics typ. 0.01°C /°C

38 v1.7 **EE21**



General

Supply		
for 0 - 1V	10 - 35V DC or	9 - 29V AC
for 0 - 5V	12 - 35V DC or	15 - 29V AC
for 0 - 10V	15 - 35V DC or	15 - 29V AC
for 4 - 20mA	10V +R, x 0,02 < U, < 35V D	OC; R, < 500 Ohm
Current consumption	for DC supply: typ. 5mA	for AC supply: typ. 15mA _{eff}
Electrical connection	screw terminals max. 1.5 mn	N ² (AWG 16)

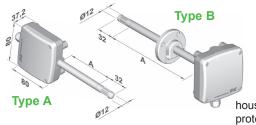
Cable gland M16x1.5 or connection plug (only snap-in models N + M) cable Ø 4.5 - 10 mm (0.18 - 0.39")

Sensor protection membrane filter, sintered stainless steel filter, metal grid filter, PTFE filter Electromagnetic compatibility EN61326-1 EN61326-2-3 ICES-003 ClassB FCC Part15 ClassB Industrial Environment

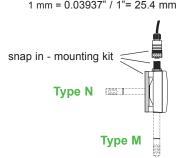
-40...60°C (-40...140°F) -40...60°C (-40...140°F) Temperature ranges working temperature probe: working temperature electronics: -25...60°C (-13...140°F) storage temperature:

Dimensions (mm)

1 mm = 0.03937" / 1"= 25.4 mm

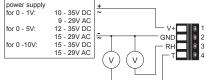


housing: PC protection class: IP65, Nema 4

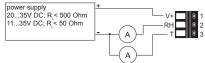


Connection Diagram





EE21-FT6xxx / EE21-F6xxx



EE21-FP3xxx 10 - 35V DC 9 - 29V AC 12 - 35V DC for 0 - 5V: 15 - 29V AC for 0 -10V: 15 - 35V DC 15 - 29V AC EE21-FP6xxx power supply 20...35V DC; R_L< 500 Ohm 11...35V DC; R_L< 50 Ohm

Ordering Guide

MODEL	OUTPUT	T-SENSOR (only passive)	HOUSING TYPE	PROBE LENGTH (see dimensions "A")	FILTER
humidity + temperature (FT)	0 - 1 V (1)	Pt 100 DIN A (A)	wall mounting (A)	50 mm (1.9") (2)	membrane filter (1)
humidity (F)	0 - 5 V (2)	Pt 1000 DIN A (C)	duct mounting (B)	200 mm (7.9") (5)	sintered stainless steel filter (3)
humidity+temp. passive (FP)	0 - 10 V (3)		snap in - wall mounting ¹⁾ (M)		metal grid filter (6)
	4 - 20 mA (6)		snap in - duct mounting ¹⁾ (N)		
FF21-					

COATING		T-UNIT		SCALING OF T-OUTPUT		
no yes	(no code) (HC01)	°C °F	(no code) (E01)	-4060 -2080 -3070 other	(T02) (T24) (T08) (Txx)	

¹⁾ Combination snap - in mounting and model FP is not possible

Accessories .

- radiation shield (HA010501)

- filter caps (HA0101xx)

Order Example

EE21-FT3A26/T24

model: RH/T transmitter output: 0 - 10V wall mounting housing type: probe length: 50 mm (7.9") filter: metal grid filter sensor coating: no calibration: standard

T-unit: $^{\circ}$ C Scaling of T-output: -20...80°C

39 **EE21**

¹⁾ Please refer to working range of HC1000!