

your partner in sensor technology.

Datasheet EE360

High-End Moisture in Oil Sensor



www.epluse.com

EE360

High-End Moisture in Oil Sensor

EE360 is dedicated for reliable monitoring of lubrication, hydraulic and insulation oils as well as diesel fuel. In addition to highly accurate measurement of water activity (aw) and temperature (T), EE360 calculates the absolute water content (x) in ppm.

Measurement Performance

The EE360 employs high-end E+E humidity sensing elements manufactured in state-of-the-art thin film technology, which are the prerequisite for outstanding measurement accuracy.

Process Connection

The sensing probe can be employed up to 180 °C (356 °F),

20 bar (290 psi) and is available with either ISO or NPT slide fitting, which allows for variable immersion depth. Using the optional ball valve, the probe can be mounted or removed even without process interruption.

Enclosure

The EE360 features an IP65/NEMA 4X polycarbonate or stainless steel enclosure which facilitates installation and maintenance. The enclosure can accommodate a 100 - 240 V AC supply unit or various extension modules.

Display and Outputs

The measured data is available on two analogue outputs, on the RS485 (Modbus RTU) or Ethernet-PoE (Modbus TCP) interface and on the alarm (relay) outputs.

The TFT colour display shows up to four measurands simultaneously and offers extensive setup and diagnosis features. The data logging function saves up to 20000 measured values for each physical quantity. The logged data can be displayed graphically directly on the device or easily downloaded via the USB interface.

Configurable and Adjustable

The configuration and adjustment of the EE360 can be performed either using the display and the push buttons or with the free E+E PCS10 Product Configuration Software via the USB interface.






EE360 with stainless steel enclosure

EE360 with polycarbonate enclosure

Features



Inspection certificate According to DIN EN 10204-3.1

Features

Water activity aw/Water content x

The moisture in oil can be expressed in absolute or relative terms.

Water activity aw is the relative measure for moisture in oil. It represents the ratio between the actual amount of dissolved water and the maximum possible amount of dissolved water in the oil at a certain temperature. Independently of the oil type, the water activity shows how close to saturation is the oil at any moment in time.

- aw = 0 indicates completely dry oil
- aw = 1 indicates fully saturated oil

EE360 measures directly the water activity.

Water content x is an absolute measure equal to the amount of water in the oil. The water content is measured in ppm (parts per million) and is independent from the oil temperature. For assessing how far is the oil from saturation, x must be regarded together with T.

EE360 calculates x out of the measured aw and T values. The calculation is oil dependent and requires a set of oil specific parameters.

Sensor Leads Protection

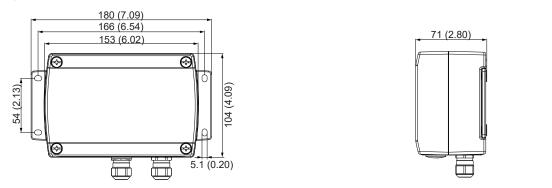
In certain applications, the oil can become corrosive over time, for example due to continuous contamination of lubricating oils by salt water in the maritime environment. In such demanding applications, the E+E proprietary protection of the sensing element leads can significantly extend the service life of the sensor.

Dimensions

Values in mm (inch)

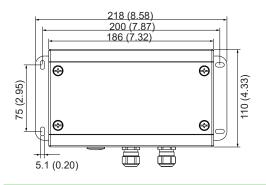
Enclosure

Polycarbonate



Enclosure

Stainless steel

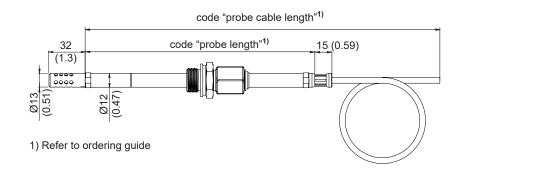




Dimensions

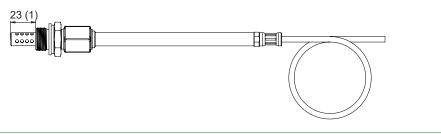
Values in mm (inch)

Probe



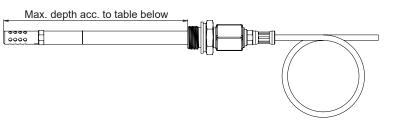
Probe

Minimum insertion depth



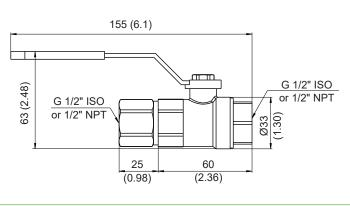
Probe

Maximum insertion depth



Ball valve set G 1/2" ISO or NPT

Probe length [mm(inch)]	Max. insertion depth [mm(inch)]
100 (2.5)	64 (3.9)
200 (6.5)	164 (7.9)
400 (14.3)	364 (15.8)
600 (22.2)	564 (23.6)
800 (30.1)	764 (31.59)
1000 (38.0)	964 (39.4)



Technical Data

Measurands

Water Activity (aw) / Water Content (x)

Measuring range		01 aw 0100 000 ppm; actual range depends on the oil type, for non-mineral transformer oil, specific solubility parameters are needed (ppm output is valid in the range 0100 °C (32212 °F))	
Accuracy ¹⁾ -15+40 °C (5+104 °F) -15+40 °C (5+104 °F) -25+70 °C (-13+158 °F) -40+180 °C (-40+356 °F)	(00.9 aw) (0.91 aw)	\pm (0.013 + 0.3%*mv) aw \pm 0.023 aw \pm (0.014 + 1%*mv) aw \pm (0.015 + 1.5%*mv) aw	mv = measured value
Temperature dependency of ele	ectronics, typ.	±0.0001 aw/°C (±5.6 * 10 ⁻⁵ aw/°F)	
Response time t ₉₀ , typ. @ 20 °C (68 °F) in still oil		10 min.	

1) Including hysteresis, non-linearity and repeatability, traceable to intern. standards, administrated by NIST, PTB, BEV... The accuracy statement includes the uncertainty of the factory calibration with an enhancement factor k=2 (2-times standard deviation). The accuracy was calculated in accordance with EA-4/02 and with regard to GUM (Guide to the Expression of Uncertainty in Measurement).

Temperature (T)

Probe measuring range	-40+180 °C (-40+356 °F)
Accuracy ¹⁾	ΔT [°C] 0.55 0.4 0.4 0.3 0.2 0.1 0 -40 -20 0 20 40 60 80 100 120 140 160 180 T [°C]
Temperature dependency of electronics, typ.	±0.005 °C/°C (±0.016 °F/°F)

1) Traceable to international standards, administrated by NIST, PTB, BEV,...

The accuracy statement includes the uncertainty of the factory calibration with an enhancement factor k=2 (2-times standard deviation).

The accuracy was calculated in accordance with EA-4/02 and with regard to GUM (Guide to the Expression of Uncertainty in Measurement).

Outputs

Analogue

scalable 4 -	- 1 / 5 / 10 V -1 mA < I _L < 1 mA - 20 mA 3-wire R _L < 500 Ohm - 20 mA 3-wire R _L < 500 Ohm	I _L = load current R _L = load resistance
--------------	--	---

Digital

Digital interface	RS485 (EE360 = 1 unit load)
Protocol Option J3 Factory settings Supported Baud rates Measured data types	Modbus RTU 9 600 Baud, parity even, 1 stop bit, Modbus address 231 300, 600, 1200, 2400, 4800, 9600, 19200, 38400, 57600 and 76800 FLOAT32 and INT16
Protocol Option J4	Ethernet-PoE Modbus TCP

Technical Data

General

Power supply class III (III) USA & Canada: Class 2 supply necessary, max. voltage 30 V DC	8 - 35 V DC 12 - 30 V AC 100 - 240 V AC, 50/60 Hz with Option AM3 ¹⁾	
Current consumption, typ. @ 24 V DC/AC		
for 2 voltage outputs for 2 current outputs additional for display additional for Ethernet	35 mA and 100 mA _{rms} 50 mA and 150 mA _{rms}	
Electrical connection	Screw terminals max. 1.5 mm ² (AWG 16)	
Cable glands for polycarbonate enclosure for metal enclosure		
Pressure working range with pressure-tight probe	0.0120 bar (0.15300 psi)	
Temperature range Operation Storage		
Material Probe Enclosure	Stainless steel 1.4404 (AISI 316L) PC (Polycarbonate), UL94-V0 approved Stainless steel 1.4404 (AISI 316L)	
Protection rating	IP65/NEMA 4X	
Electromagnetic compatibility	EN 61326-1 EN 61326-2-3 Industrial environment FCC Part15 Class A ICES-003 Class A	
Conformity		
Two alarm outputs, with option AM2 ¹⁾	Changeover contact 250 V AC / 6 A 28 V DC / 6 A	
Configuration software	E+E PCS10 Product Configuration Software Free download from <u>www.epluse.com/pcs10</u>	

1) Degree of pollution 2, overvoltage category II, altitude up to 3000 m (9843 ft).

Ordering Guide

Feature	Description	Code
		EE360-
Enclosure material	PC (Polycarbonate)	No code
	Stainless steel	HS2
Filter	Stainless steel, for flow <1 m/s (<3.3 ft/s)	No code
	Stainless steel, for flow >1 m/s (>3.3 ft/s)	F18
Probe Cable Length	2 m (6.6 ft)	No code
	5 m (16.4 ft)	K5
	10 m (32.8 ft)	K10
Probe length	100 mm (3.94")	L100
	200 mm (7.87")	No code
	400 mm (15.75")	L400
	600 mm (23.62")	L600
	800 mm (31.50")	L800
	1000 mm (39.37")	L1000
Process connection	G 1/2" ISO - slide fitting, Ø13 mm (0.51")	No code
	1/2" NPT - slide fitting, Ø13 mm (0.51")	PA25
Electrical connection	Cable glands	No code
	1 x plug for power supply and outputs	E4
	1 x cable gland and 1 plug for Modbus RTU (requires option J3)	E5
	2 x plugs for power supply + outputs and Modbus RTU (requires option J3)	E6
	3 x plugs for power supply + outputs and Modbus RTU (requires option J3) ¹⁾	E12
Optional features	3.5" TFT display with integrated data logger	D2
•	RS485 module - Modbus RTU	J3
	Ethernet module - Modbus TCP ¹⁾²⁾	J4
	Pluggable probe ¹⁾	PC4
	Sensing element protection (Sensor leads protection)	C2
	Alarm outputs (Relay module with cable glands) ²⁾	AM2
	Integrated power supply (100 - 240 V AC, 50/60 Hz), with connector ²⁾³⁾	AM3
Output 1 measurand	Water activity aw [1]	No code
e alpart i monouland	Water content x [ppm]	MA70
	Temperature T [°C]	MA1
	Temperature T [°F]	MA2
Output signal 1 ⁴⁾	0 - 1 V	GA1
output signal i	0 - 5 V	GA1
	0 - 10 V	GA2 GA3
	0 - 20 mA	GA5
	4 - 20 mA	GAG
Output 1 scaling low	0	No code
output i obuing for	Value	SALValue
Output 1 scaling high	1	No code
e alpar i coagg.	Value	SAHValue
Output 2 measurand	Temperature T [°C]	No code
	Temperature T [°F]	MB2
	Water activity aw [1]	MB67
Output 1 scaling high Output 2 measurand	Water content x [ppm]	MB70
Output signal 2 ⁴⁾	0 - 1 V	GB1
Output Signal 2	0 - 5 V	GB1 GB2
	0 - 10 V	GB2 GB3
	0 - 20 mA	GB5
	4 - 20 mA	
Output 2 cooling low	Value	GB6
Output 2 scaling low Output 2 scaling high	Value	SBLValue
		SBHValue
Oil parameterization for water content calculation	Mineral transformer oil	No code
	Customer specific oil	PPMxxx ⁵⁾

Only with polycarbonate enclosure.
No combination of alarm output (AM2), Ethernet module (J4) and integrated power supply (AM3) is possible.
Integrated power supply includes 2 plugs for power supply and outputs, other plug options are not possible.
Both analogue outputs shall be either voltage or current.
Procedure for customer specific oil (see table below).

Ordering Guide

5) Procedure for customer specific oil

Option	Description	Code
Oil number is known	Replace the xxx by the corresponding number	
Obtaining new oil parameters via oil analysis	Contact and provide E+E HQ the datasheet of the oil before sending us 2 litres of oil. After determination of the oil specific parameters, the corresponding oil number is available, insert this in place of the xxx.	Oil-ppmcal
Obtaining new oil parameters via saturation curve	Contact and provide E+E HQ the datasheet of the oil together with the saturation curve. After calculation of the oil specific parameters, the corresponding oil number is available, insert this in place of the xxx.	Oil-calc

Order Example

EE360-D2J3GA3GB3SBL-40SBH180

Feature	Code	Description
Enclosure material	No code	PC (Polycarbonate)
Filter	No code	Stainless steel, for flow <1 m/s (<3.3 ft/s)
Probe cable length	No code	2 m (6.6 ft)
Probe length	No code	200 mm (7.87")
Process connection	No code	G 1/2" ISO - slide fitting, Ø13 mm (0.51")
Electrical connection	No code	Cable glands
Optional features	D2 J3	3.5" TFT display with integrated data logger RS485 module - Modbus RTU
Output 1 measurand	No code	Water activity aw [1]
Output 1 signal	GA3	0 - 10 V
Output 1 scaling low	No code	0
Output 1 scaling high	No code	1
Output 2 measurand	No code	Temperature T [°C]
Output 2 signal	GB3	0 - 10 V
Output 2 scaling low	SBL-40	-40
Output 2 scaling high	SBH180	180

Oil-ppmcal

Contact and provide E+E HQ the datasheet of the oil before sending us 2 litres of oil.

Accessories

For further information see datasheet Accessories.

Description	Code
PCS10 Product Configuration Software (Free download: <u>www.epluse.com/pcs10</u>)	PCS10
USB-C to USB-A configuration cable	HA010327
Bracket for installation onto mounting rails ¹⁾	HA010203
Determination of oil specific parameters	ppm-cal
Humidity calibration kit	see data sheet Humidity calibration kit
Ball valve set G 1/2" ISO	HA050101
Ball valve set 1/2" NPT	HA050104

1) For polycarbonate enclosure only. Two pieces are necessary for each EE360.

Company Headquarters & Production Site

E+E Elektronik Ges.m.b.H.

Langwiesen 7 4209 Engerwitzdorf | Austria T +43 7235 605-0 F +43 7235 605-8 info@epluse.com www.epluse.com

Subsidiaries

E+E Sensor Technology (Shanghai) Co., Ltd. T +86 21 6117 6129 info@epluse.cn

E+E Elektronik France SARL T +33 4 74 72 35 82 info.fr@epluse.com

E+E Elektronik Deutschland GmbH T +49 6171 69411-0 info.de@epluse.com

E+E Elektronik India Private Limited T +91 990 440 5400 info.in@epluse.com

E+E Elektronik Italia S.R.L. T +39 02 2707 86 36 info.it@epluse.com

E+E Elektronik Korea Ltd. T +82 31 732 6050 info.kr@epluse.com

E+E Elektronik Corporation T +1 847 490 0520 info.us@epluse.com

datasheet_EE360 | Version v2.7 | 02-2024 © Copyright E+E Elektronik Ges.m.b.H. | All rights reserved.



your partner in sensor technology.

www.epluse.com